# PROGRAMMING IN C

Digital Equipment Corporation Educational Services

ЕҮ-1925Е-НО-0002

Second Edition, August 1985

The information in this document is subject to change without notice and should not be construed as a commitment by Digital Equipment Corporation. Digital Equipment Corporation assumes no responsibility for any errors that may appear in this document.

The software described in this document is furnished under a license and may be used or copied only in accordance with the terms of such license.

Digital Equipment Corporation assumes no responsibility for the use or reliability of its software on equipment that is not supplied by DIGITAL.

Copyright © 1985 Digital Equipment Corporation. All rights reserved.

Portions of this text are based on LEARNING TO PROGRAM IN C, a book by Thomas Plum, copyright 1983, Plum Hall Inc. and on the course C PRO-GRAMMING WORKSHOP, written by Thomas Plum, copyright 1983 by Plum Hall, Inc.

The following are trademarks of Digital Equipment Corporation:

ALL-IN-1 BAL-8 CDP COMPUTER LAB COMSYST COMTEX CTBUS DATATRIEVE DDT DEC DECCOM DECCOM DECGraph DECgraph DECmail DECmail DECmail DECmate DECnet DECspell DECsystem-10 DECSYSTEM-20 DECtape DECUS DECUS DECWORD DECWORD	DNC EduSystem FLIP CHIP FOCAL GLC-8 IAS IDAC IDACS IDAC KA10 KL10 LAB-K MASSBUS OMNIBUS OS 8 PDP PDT PHA PS 8 P/OS Professional	PRO/NAPLPS PRO/RMS PRO/Videotex PROSE QUICKPOINT RAD-8 Rainbow ReGIS RSTS RSX RT-11 RTM SABR Tool Kit TYPESET-8 TYPESET-8 TYPESET-10 TYPESET-10 TYPESET-11 ULTRIX UNIBUS VAX VMS VT
DECwriter DIBOL digitial	Professional PRO/BASIC PRO/FMS	VT VAX VTX
and man protection with man	1110/11/10	

#### Programming in C Course Outline

TEXT: "Learning to Program in C"

by Thomas Plum, Plum Hall Inc.

#### Monday:

Introduction to C C Operands and Operators C Control Flow - if, else if, switch, while, for

#### Tuesday:

C Control Flow - comma, do while, break, goto C Functions The C Preprocessor

#### Wednesday:

C Pointers and Arrays - to and including array arguments The C Library - to and including sprintf and sscanf

#### Thursday:

Structures and Unions - to and including pointers to structures The C Library - File I/O C Pointers and Arrays - pointer arrays

#### Friday:

C Pointers and Arrays - cmd line args, pointers to functions The C Library - system level I/O, heap allocation Structures and Unions - arrays of structures, unions

#### TEXT ASSIGNMENTS

It is recommended that the following reading in the text "Learning to Program in C" be performed and the questions in that reading answered. Programming exercises are provided at the end of this workbook as a replacement for those in the text.

Monday:

Optional assignment - computer concepts (as needed) "Learning to Program in C" - Chs. 1, 2.1

"Learning to Program in C"

Sections 2.6, 2.7, 2.8 Sections 3.4, 3.5, 3.6

Tuesday:

"Learning to Program in C"

Sections 3.8, 3.9, 3.11 Sections 5.4, 5.7

Wednesday:

"Learning to Program in C"

Section 3.12 Sections 7.2, 7.4

Thursday:

"Learning to Program in C"

Sections 7.3, 7.7 Sections 8.1, 8.2, 8.6

Friday: (or following the completion of the course)

"Learning to Program in C" Ch. 6

"Programming in C Workbook" Ch. 9

# TABLE OF CONTENTS

intro	
What is C?	8
Why C?	9
A quick overview	
Identifiers, keywords, comments, constants	
Data types	
Compile and execute a simple C program	
Compile and execute a simple c program	14
A program to copy input to output	
A program to count lines, word, chars	15
Sample formats for printf	
Buffering of input	17
operands	
Data types	18
Constants	19
String constants	20
Declarations	21
Arithmetic operators	22
Relational operators	
Expressions, operators, and operands	
Logical operators	25
Type conversions	
Type conversion examples and cast	·· 27
Lvalue and rvalue	20
increment and decrement operators	
Arrays	30
Arrays of characters	
The array indexing formula	
String functions	
Bitwise operators	
Bitwise "right rotate" function	36
Assignment operators	37
Operator precedence	38
The conditional operator (thenelse)	

# TABLE OF CONTENTS (continued)

control	
Statements and blocks	41
If (else) statement	
Else if statement	43
Switch statement	
While and for statements	. 45
Comma operator	
Do while statement	
Break and continue	
Goto statement	49
functions	
What is a function?	
Basic function syntax	
Non-integer functions	52
Argument passing	53
Recursive functions	55
Initializing automatic scalars	
Storage class	. 57
Static storage class	
Initializing arrays	
External variables	61
Register storage class	
Scope rules	
Initialization cummer	
Initialization summary	04
Empty brackets: three cases in C	
Passes of C compiler	66
preprocessor	
Define	
Define and macros	68
Include	
Conditional compilation	71
Line	

# TABLE OF CONTENTS (continued)

pointers	
	4
Declaring and using pointers 7	5
Simple examples using pointers 7	6
Pointers as function arguments: swap 7	7
	8
Pointers and arrays 7	9
Pointer and array examples: hex.c, index.c	1
Array arguments: strcpy, strncpy 8	2
	4
	5
	6
Multidimensional arrays 8	7
	8
Command line arguments to C 8	9
	1
Pointers to functions	2
structures	
Structure basics	
	4
Hombord ditta Hobbarry First F	5
Defined types for structures 9	
LOTHCELD CO DELACOMECDITITITITITITITITITITITITITITITITI	7
Formats for structure definitions	
Unions	0
Typedef	1
Arrays of structures10	2
Bit fields	
Linked lists10	6

# TABLE OF CONTENTS (continued)

Clibrary	
Standard input, standard output, and standard error108	j.
Character input/output: getchar, putchar	I
Line input/output: gets, puts	
Formatted output: printf	
Formatted input: scanf112	
I/O to and from strings: sprintf, sscanf	
File I/0	
Example of File I/0116	
Error output: perror, fprintf	
System level 1/0	
lseek	
Heap allocation: malloc, free121	
style	
Data and variables122	
Operators	
Control structures124	
Functions	
Common C bugs	
labs	
Monday Programming Assignments	
Tuesday Programming Assignments	
Wednesday Programming Assignments	
Friday Programming Assignments	
Trace regramming mortgimenco	

Table of ASCII characters: ASCII, decimal, octal, hexadecimal

l	nul	0	0000	0x00	+	43	0053	0x2b	V	86	0126	0x56	1
1	soh	1	0001	0x01	,	44	0054	0x2c	W	87	0127	0x57	İ
Ì	stx	2	0002	0x02	1 -	45	0055	0x2d	X	88	0130	0x58	i
Í	etx	3	0003	0 <b>x</b> 03		46	0056	0x2e	ĮΥ	89	0131	0x59	i
I	eot	4	0004	$0 \times 04$	11	47	0057	0x2f	Z	90	0132	0x5a	İ
1	enq	5	0005	0x05	0	48	0060	0x30	I C	91	0133	0x5b	I
1	ack	6	0006	0x06	1 1	49	0061	0x31	1 \	92	0134	0x5c	İ
1	bel	7	0007	0x07	2	50	0062	0x32	]]	93	0135	0x5d	İ
I	bs	8	0010	0x08	3	51	0063	0x33	1 ^	94	0136	0x5e	İ
1	ht	9	0011	0x09	4	52	0064	0x34	İ	95	0137	0x5f	ĺ
1	nl	10	0012	0x0a	5	53	0065	0x35	1	96	0140	0x60	İ
1	vt	11	0013	0x0b	6	54	0066	0x36	a	97	0141	0x61	Ì
1	np	12	0014	0x0c	7	55	0067	0x37	j b	98	0142	0x62	İ
	cr	13	0015	0x0d	8	56	0070	0x38	l c	99	0143	0x63	İ
	50	14	0016	0x0e	9	57	0071	0x39	d	100	0144	0x64	İ
1	si	15	0017	0x0f	:	58	0072	0x3a	l e	101	0145	0x65	İ
1	dle	16	0020	0x10	;	59	0073	0x3b	f	102	0146	0x66	İ
ļ	dcl	17	0021	0x11	<	60	0074	0x3c	g	103	0147	0x67	1
	dc2	18	0022	0x12	=	61	0075	0x3d	h	104	0150	0x68	1
	dc3	19	0023	0x13	>	62	0076	0x3e	li	105	0151	0x69	İ
	dc4	20	0024	0x14	?	63	0077	0x3f	j	106	0152	0x6a	İ
	nak	21	0025	0x15	0	64	0100	0x40	k	107	0153	0x6b	İ
	syn	22	0026	0x16	A	65	0101	0x41	1	108	0154	0x6c	1
	etb	23	0027	0x17	B	66	0102	0 <b>x4</b> 2	m	109	0155	0x6d	1
	can	24	0030	0x18	I C	67	0103	0 <b>x</b> 43	l n	110	0156	0x6e	Ì
	em	25	0031	0x19	D	68	0104	0x44	0	111	0157	0x6f	Ì
	sub	26	0032	0xla	E	69	0105	0x45	p	112	0160	0x70	Ì
	esc	27	0033	0xlb	F	70	0106	0x46	q	113	0161	0x71	1
	fs	28	0034	Oxlc	G	71	0107	0 <b>x</b> 47	r	114	0162	0x72	
	gs	29	0035	0xld	H	72	0110	0x48	S	115	0163	0 <b>x</b> 73	1
	rs	30	0036	0xle	I	73	0111	0 <b>x</b> 49	t	116	0164	0x74	1
	us	31	0037	0x1f	J	74	0112	0x4a	u	117	0165	0x75	1
	sp	32	0040	0x20	K	75	0113	0x4b	v	118	0166	0x76	1
	!	33	0041	0x21	L	76	0114	0x4c	W	119	0167	0x77	l
	0	34	0042	0x22	M	77	0115	0x4d	x	120	0170	0x78	
	#	35	0043	0x23	N	78	0116	0x4e	у	121	0171	0 <b>x</b> 79	
	\$	36	0044	0x24	0	79	0117	0x4f	Z	122	0172	0x7a	1
	%		0045		P		0120		] {		0173		1
	&		0046		l Q	81	0121	0x51			0174		
	,		0047		R	82	0122		}		0175		1
	(		0050		IS	83	0123		~		0176		
	)			0x29	T	84	0124		del	127	0177	0x7f	
ļ	*	4 <i>L</i>	0052	0x2a	U	85	0125	0x55	1				

## <u>What is C?</u>

o A general purpose programming language.

o Low level -- "portable assembler"

Can access many computer objects directly.

No storage allocation or heap mechanism.

Weak typing rules.

No I/O facilities.

Cannot access composite objects as a whole.

o Single thread control flow

o Minimal run time environment

o Modern machines:

Byte addressing Address similar to integer Stack is cheap

page 9

Why C?

 Efficient code generation on a variety of modern machines.

> UNIX consists of 12,000 lines of C and 800 lines of assembler language.

C is on a variety of machines.

o Portable
Both the compiler and the
library are easily ported
to other machines.

o Easy to learn and use.

#### A quick overview

- Fundamental data types: characters, integers, and floatings.
- Composite data types: pointers, arrays, structures, unions, functions.

- o Weakly typed: many data conversions permitted.

Identifiers, keywords, comments, constants

Identifiers are strings of letters (including underscore) Ο and digits, beginning with letter. Upper and lower case are distinct.

Variables must be declared before use.

First eight characters are significant (less for externals)

Names that start with underscore should be reserved for system programs

Keywords (reserved): Ο

auto	double	if	static
break	else	int	struct
case	entry	long	switch
char	extern	register	typedef
continue	float	return	union
default	for	short	unsigned
do	goto	sizeof	while

- 0 Comments consist of any text between /\* and \*/ .
- 0 Constants: "help" 'x' 1 3.07
- Separators: 0 , ;{} = ( ) :
- Whitespace: 0 blank or newline or horizontal tab, (Whitesmiths: any other non-printing character.)

Suggestion: 80-character line limit. 0

# Data types

Bytes	Туре	Description		
l	char	a single byte.		
2	short	a short integer.		
2 or 4	int	an integer (same size as pointer).		
4	long	a long integer.		
4	float	a single precision floating point number.		
8	double	a double precision floating point number.		

Compile and execute a simple C program main() £ printf("this is a C program.\n"); 3 To run using the UNIX operating system: o EDITING \$ vi myprog.c i<new text>ESC insert new text (before cursor) a<new text>ESC append new text (after cursor) h move cursor left one column j move cursor down one line move cursor up one line move cursor right one column k 1 х "gobble" character under cursor :wq write output file and quit O COMPILING & LINKING \$ cc -o myprog myprog.c **o** RUNNING PROGRAM \$ myprog To run using the VMS operating system: o EDITING \$ EDIT MYPROG.C  $\star C$ to enter character mode arrow keys to move cursor on screen delete key to delete characters PF2 key to get help on using keypad (CTRL-Z)EX to exit editor o COMPILING \$ CC/LIST MYPROG listing file MYPROG.LIS object file MYPROG.OBJ \$ PRINT MYPROG to get hard copy of listing file o LINKING \$ ASSIGN SYS\$LIBRARY:CRTLIB.OLB LNK\$LIBRARY !V1.0 \$ ASSIGN SYS\$LIBRARY:VAXCRTL.OLB LNK\$LIBRARY !V2.0 \$ LINK MYPROG image file MYPROG.EXE o RUNNING PROGRAM

S RUN MYPROG

A program to copy input to output

```
#include <stdio.h>
/* copy input to output
*/
main()
        £
        char c;
       c = getchar();
       while (c != EOF)
                £
               putchar(c);
               c = getchar();
               3
       exit (0); /*exit(1) in VAX-11C*/
        3
```

At the top of each source file that performs I/O

#include <stdio.h>

defines: EOF -1 getchar()

putchar()

. . .

}

A program to count lines, words, chars #include <stdio.h> /\* count lines, words, chars in input \*/ main() £ /\* currently in a word? \*/
/\* number of chars \*/ int inword; short nc; /\* number of lines \*/
/\* number of words \*/
/\* most recently read: char or EOF \*/ short nl; short nw; char c; inword = NO; nc = nl = nw = 0;while ((c = getchar()) != EOF) £ ++nc; if  $(c == ' \setminus n')$ ++nl; if (c == '.' || c == '\n' || c == '\t') inword = NO; else if (inword == NO) £ inword = YES; ++nw; 3 3 printf("%d %d %d\n", nl, nw, nc);

# Sample formats for printf

### Integer types

%d	integer (printed decimal, signed)
%x	hex integer
%0	octal integer
%030	3-digit octal integer with 0-fill
%c	ASCII character

Strings of characters

%5	ASCII character string (null-terminated)
%.5s	A maximum of 5 ASCII characters from a string

Floating point

fixed-point, 8 wide, 2 places: -2345.78 %8.2f

e-format: -2.45678e-12 %12.5e

#### Buffering of input

On most systems, input from terminals is buffered one line at a time. This allows correction of typing mistakes on that one line.

Thus, the program does not see the input until the newline is typed. (Each operating system has its own method of over-riding this buffering to allow a program to see each character as typed.)

#### EXAMPLE

#### #include <stdio.h>

/\* copy input to output \*/ main() { char c; c = getchar();while (c != EOF) £ putchar(c); c = getchar();3 3

THIS WILL HAPPEN

#### THIS WILL NOT HAPPEN

\$ program dog and cat dog and cat

\$ program ddoogg aanndd ccaatt

#### Data types

o The fundamental C data types are:

char	: a byte.	8 bits	
short	: a 'short' integer	16 bits	
long	: a 'long' integer	32 bits	
float	: single-precision.	32 bits	
double	: double-precision.	64 bits	
int	: a pointer (address)	16 or 32 bits	;

o Signed/Unsigned

short range of values  $-32768 \rightarrow +32767$ unsigned short range of values  $0 \rightarrow 65535$ unsigned long num; unsigned int ab; unsigned char x;

o Defined data types

#define tiny char

tiny x; unsigned tiny y;

#define ushort unsigned short #define bool int

Advantages to defined data types:

semantic distinctions

portable data (different defines different hardware)

enhance readability

#### Constants

Character constants:

one char within single quotes 'x', '\n', '\t', '\10'

0

0

Integer constants:

integer constants are represented in int (2/4 bytes)
 (on PDP - 200000L is long constant)

Floating constants:

1.23
.23
1.00
17e-23

floating constants are represented in double (8 bytes)

0

Ļ

### String constants

# String constants: characters written within double quotes:

"Hi there" 0 0.0

Stored in memory as array of chars. 0

By convention, the last character of a string is the null character,  $' \setminus 0'$ . 0

#### QUESTIONS:

What is the size of these two strings? 0

"hello" \_\_\_\_\_ ""

Ο

What is the difference between "0" and '0' ?

-operands-

#### page 21

### Declarations

o Variables must be declared before use.

o Declarations specify a type, followed by a list of things having that type:

short a, b, c;

char q, r, s[100];

0

The most readable format is an alphabetized list, one variable per line, with a comment:

short i;	<pre>/* buffer index counter */</pre>
int more;	/* is there more data? */
char tbuf[80];	/* terminal I/O buffer */
double x;	/* the unknown */

0

0

0

0

0

# Arithmetic operators +, -, \*, /, % (remainder) % gives remainder; 5 % 2 = \_\_\_\_ 4 % 2 = \_\_\_\_ 8 % 3 = \_\_\_\_ a % b gives the remainder of dividing a by b. Not valid for double, float. \* and / and % have higher precedence than + and - . Unary has higher precedence than any of the above. No guarantee of evaluation sequence: funca() + funcb() + funcc()could call a(), b(), or c() first. x + (y+z) = (x+y) + z = (x + z) + y $x \star (y \star z) = (x \star y) \star z = (x \star z) \star y$ Compiler can rearrange across these parentheses. Parentheses are not adequate for specifying the order of calculation. Allows optimization: (x + 1) + (y + 2) becomes x + y + 3Value of: 23 + 4 \* -5 + 1 - 6 % 5 \_\_\_\_\_

0

-operands-

#### Relational operators

o The relational operators are:

 $\rangle \rangle = \langle \langle = \rangle$ 

o produce 0 or 1 result (0=FALSE, 1=TRUE)

Assignment operator is still lower precedence (and not relational):

= (assignment)

• All are of lower precendence than arithmetic operators.

x + 1 < y + 2

o Previously we wrote: while ((c = getchar()) != EOF)

> why not: while (c = getchar() != EOF)

Always parenthesize embedded assignments.

QUESTIONS: What is the value of:

 $3 == 5 \\
1 >= 0 \\
4 > 4 \\
-1 < 0 \\
-1$ 

	Expressi	ons, oper	rators,	and oper	ands	
0	0perato	rs:				
		+ * -	/ %	etc.		
0	Operand	s (the da	ata bein	g operat	ed upon):	
	constan variabl		1234 x		'x' n	0xFF c
0	Express	ion (exan	nples):			
	-	-		d	x + 1 -40 40 x	n * 2 &x ′0′ n
0	Subexpr a large	ession = r express	an expr sion	ession t	hat is part of	
0	x = (y	+ z) * 46	5			
		operator	<b>.</b>	+	*	
		operand		X	46	
		expressi	on	y+z	<b>x=(y+z)</b> *46	
		subexpre	ssion	y+z	46	

# Logical operators

0	"semi-Boolean": zero means NO (FALSE) non-zero means YES (TRUE)
0	The logical operators are && (and)    (or) (pipe characters) ! (negation) (exclamation point)
0	Precedence of && greater than that of   .
	Both have lower precedence than relational operators:
	x < y && y < z
0	Negation is monadic (unary): takes one operand. Converts YES (non-zero) into NO (zero), NO (zero) into YES (one).
0	"Short-circuit": guarantee left-right sequence, stop evaluating when result is determined:
	if (j < MAX && ((c=getchar()) $!= (n')$ )
o	Sequence guarantees in C:
	full-expr &&    (more to come)
0	Truth Table
	pqp&&qp  q!p
	0     0     0     1       0     1     0     1     1       1     0     0     1     0       1     1     1     0

#### Type conversions

1) Widening of operands ("coercion"):

Register "int" sizes:

2-byte (16 bit): 4-byte (32 bit): PDP-11, 8080, 280, ... 68000, VAX, ...

Operands shorter than int are loaded into int-sized temporaries.

long remains long-size.

float operands are loaded into double temporaries.

2) Type balancing:

> After coercion, if one operand is smaller than the other, it is further widened to equal size.

unsigned operand is "slightly wider" than signed.

2-byte machine

4-byte machine

- \* double float
- \* unsigned long
- \* long

char

\* unsigned int, unsigned short \* int, short unsigned char

\* double float

\* unsigned int, unsigned long \* int, long unsigned short short unsigned char char

\* means a preferred type for this machine architecture.

#### Type conversion examples and cast

0

For assignments, the right side value is converted to the type of the left side.

> short i; tiny t; float f; i = t; /\* t is sign extended \*/ t = i; /\* t gets low-order byte \*/ f = i; /\* i is converted to float \*/ i = f; /\* f is truncated \*/

Types can be coerced by using a cast.

short i; double d;

d = sqrt((double) i);

0

0

From Standard library: sqrt()

#### Lvalue and rvalue

Left side of an assignment is an object with 0 a location in storage. This object is called an lvalue. An lvalue has: type, storage class, name, location. A simple case of an lvalue is an identifier. Right hand side of an assignment may be any 0

object that has a value. This object is called an rvalue if it is not an lvalue.

An rvalue has: type, name, value.

A simple case of an rvalue is a constant.

Making a value from an lvalue simply fetches its value from its location.

> $\mathbf{x} = \mathbf{y};$ x = 0; /\* legal \*/ 0 = x; /\* illegal \*/

QUESTIONS:

Ο

Which of the following are lvalues?

х 2 + x + 3 $\mathbf{y} = \mathbf{0}$ 

-operands-

#### increment and decrement operators

++ adds one to a variable (lvalue). 0 subtracts one from a variable. ----++ or -- used before the name (prefix): 0 b = a;...++b... value of expression is a + 1 ++ or -- used after the name (postfix): b = a;...b++... value of expression is a Fill in the missing parts: 0 short x, y; x = 0;/\* y == \_\_\_\_ \*/ y = x++;y = ++x; /\* y == --- \*/Do not rely on exact time of ++, --. 0 It will be done by the next sequence-guarantee point. /\* GOOD \*/ s[i++] = t[j++]; /\* BAD \*/ s[i++] = t[i];/\* BAD \*/ s[i] = t[i++];

0

Simpler rule: if you increment or decrement a variable, do not refer to it again in that statement.

-operands-

#### Arrays

A composite data type

o The declaration:

short scores[30];

declares that scores is an array of 30 short integers.

name is: msg
type is: char[80]

o Arrays are subscripted starting at zero
 (just like birthdays and anniversaries!)

scores[0], scores[1], ... scores[29]

o To initialize the array scores to zero: for (i=0 ; i<30 ; ++i) scores[i] = 0;

The for statement used above:

init:	i=0	- done once before loop
test:	i<30	- if YES, do body and step
body:	<pre>scores[i] = 0;</pre>	
step:	++i	- prepare for next test

o scores[i] is an lvalue.

page 31

#### <u>Arrays</u> of <u>characters</u>

- o Strings are represented in C as arrays of characters.
- By convention, the null character, '\0', whose value is zero, is put on the end of all strings. This 0 eliminates the need to store string lengths.

o For the string "april", the C compliler generates:

'a', 'p', 'r', 'i', 'l', '\0'

Programs which build strings must append 0 '\0' to those strings.

page 32

# The array indexing formula

#### char s[512];

"type" of s is: char[512]



Basic indexing formula:

address of jth element =

address of zero-th element +

j \* (size of each element)

QUESTIONS:

Suppose &s[0] = 2000 (monadic "&" means address-of)

What is &s[101]?


Suppose a is declared:

short a[512];

and &a[0] = 4000

What is &a[101]?

String functions



#include <stdio.h> /\*cpyastr - copy a string from s2 to s1 \*/ cpyastr (sl, s2, n) char sl[]; /\*destination string\*/ char s2[]; /\*input string\*/ /\*number of characters to copy\*/ unsigned int n; £ short i; for (i=0 ; i<n ; ++i)</pre> sl[i] = s2[i];3

Manipulation of strings must be done explicitly. 0 In standard C, no statement will process an aggregate.

0 Alternative to above:

> for (i=0 ; i<=n && (sl[i] = s2[i]) != '\0' ; ++i)</pre> /\*null body\*/ sl[i] = (10);

# Bitwise operators

& bitwise and	(bit-and)	&	0	1	
		- 0		0	
		1	0	1	
				71	
bitwise or	(Dlt-or)	( )		1 1 1	
		0	ĺ	1	
		1	1	· 1	
^ bitwise excl	usive or	^	0	1	
		-0	0	1	
		1	1	0	
o Example:	char $x = 0x16;$				
	x & 0xF	0	0 0 1 0 0	0 1 1 1	1 0 1 1
	x   1	0	001	0 1	1 0
	- , -	0	0 0 1 0 0 0	0 0	0 1
o What is	the difference betw	een &&	and &	?	
2 && 1	is 1 2&	l is	5 0		
		- ( <b>)</b>			
QUESTIONS:	What are the values	of the	e foll	owing	expressions?
	0x3F & 0x67				
	0x3F   0x67				

~

page 35


#### Bitwise operators (continued)

unary ones complement (bit-not) ~0 is 0xFFFF or 0177777 16 bit

~1 is 0xFFFE or 0177776 machine

bitwise left shift (zero fill)

>> bitwise right shift (signed fill)



007 << 3 is 070

07 >> 1 is 03

QUESTION: What is the value of:

5 >> 2 && 07 & 010

# Bitwise "right rotate" function

Right rotate - bits shifted off to the right are to be rolled into the left

# Example using 8 bits:

	 -	-	-	-	-	-	 	 	 		-		 -	-		 	 	 	 			
			I												I		I		1			I
	 -	-	-	-	-	-	 	 	 -	-		-	 			 	 	 	 -	-	-	 İ

/* right rota */	te function
short rightro	t (n, b)
<pre>short n; short b; {</pre>	<pre>/* 16 bit word to rotate */ /* number of bits to rotate */</pre>
£	; b>0 ;b) /* repeat b times */ (n & 01)
el:	n = (((unsigned)n >> 1)   0100000);
}	n = ((unsigned)n >> 1);
returi }	n (n);

Always parenthesize bitwise expressions; bitwise precedence is tricky.

0

```
Assignment operators
```

o

$$x = x + 2;$$

can be written in the compressed form;

x += 2;

0

Ο

```
/* multiply x times z */
x \star = z;
```

/\* subtract 5 from x \*/

```
x /= y - 1; /* x gets divided by (y - 1) */
```

Ο operators:

x -= 5;

+ - \* / % << >> & ^ |

Usefulness:

a[100 + i + j] = a[100 + i + j] + n;

can be written:

a[100 \* i + j] += n; a[100 \* i + j] is evaluated only once!

The form += is preferred to the form =+ Ο

consider x=-1;

ο

#define tiny char tiny x, y;

/\* not widened to int \*/ x += y;

Expression result is value from operation, 0 converted to type of left-hand side.

# Operator precedence

# a + b \* c

0	Which binds more tightly, the + or the *?
0	By historical agreement, the $\star$
0	Fully parenthsized: a + (b * c)
0	Or, in words, "multiply b times c, then add a"

# QUESTION:

Put into words (a + b) + c + d

Table	of	precedence

Precedence Level	Operators	
15	() [] -> .	
14	! ~ ++	- (type) * &
13	* / %	
12	+ -	
11	>> <<	
10	< <= > >=	
9	== !=	
8	&	
7	<b>^</b>	
6	1	
5	&&	
4		San.
3	?:	
2	= += -= (etc	c., op=)
1	,	

QUESTIONS: Parenthesize to show the binding:

a == b & c != dx = y = 3.14 + - d

page 40

## The conditional operator (thenelse)

- The 'thenelse' "?:" operator 0 provides a conditional expression in C.
- 0

Ternary (triadic) operator: takes three operands.

0

if (q > 25) x = z;else x = y;

is rewritten:

x = q > 25? z : y ;

0

Examples:

absx = x < 0 ? -x : x;

minxy = x < y ? x : y;

## Statements and blocks

0

An expression plus a semi-colon makes a statement.

++x;

c = getchar();

x + 1; /\* useless but a statement\*/

0

Curly braces { } denote a block (compound statement)

> £ ++j; x = y;3

Ο

Null statement: one lonely semicolon

î

# <u>If (else) statement</u>

o if (expression)  $0 \Rightarrow FALSE$  $non-0 \Rightarrow TRUE$ statementl -d-----| else statement2+-

o Statement can be simple or compound

if (i<4)	if (i<4)
x[i] = i;	Ę
y[i] = i;	xCi] = i;
	y[i] = i;
	3

The else clause is associated with the closest un-elsed if statement.

if (i != 0)	if (i != 0)
if (b[j] == 0)	£
b <b>[i]</b> = 1;	if (b[j] == 0)
else	b[i] = 1;

printf ("error\n");

else

3

printf ("error\n");

Always put braces around a nested if.

0

0

0

## Else if statement

if (exprl)

statementl

else if (expr2)

statement2

else if (expr3)

statement3

else

default statement

Last else clause is optional.o only one statement is executed

QUESTION: What does this program print?

```
for (i = 1; i <= 8; ++i)
        {
            if (i < 4)
                printf("A");
            else if (i % 2 == 0)
                printf("B");
            else if (5 < i)
                    printf("C");
            else
                    printf("D");
            }
putchar('\n');</pre>
```

1 2 3 4 5 6 7 8

```
Switch statement
```

0

Ο

```
Example:
switch (cmdchar)
£
case 'a':
        add(nl);
        break;
case 'd':
        delete(nl, n2);
        break;
case 'c':
        change(nl, n2);
        break;
default:
       remark("?", "");
        break;
3
```

Execution starts at the case label whose constant is equal to the expression, and continues til the end of the switch, or the next break.

Default is optional. 0

- 0 You should always escape the switch after each case with a break.
- Prefer switch to elseif unless different 0 conditions are tested or tests must be in sequence.

## while and for statements

o while (expr)

statement

О

test is at top of the loop

Ο

for (exprl; expr2; expr3)

statement

same as

expr 1;
while (expr2)
 {
 statement
 expr 3;
 }

0

Use for rather than while when: loop to be performed a known number of times there is loop initialization

0

"Endless" loop

#define FOREVER for (;;)

FOREVER

{ wait l sec print time } -control-

,

Comma operator

o j=k, num=i++, ct=i++;

o Evaluated left to right.

o Complete list of sequence-guarantee

full-expression {} && ||

Function to reverse a string in place ("SPOON" becomes "NOOPS")

0

i |

jl

t I

#### Do while statement

do 0

#### statement

while (expr);

0

0

test at bottom of the loop

The do while statement is desirable only when the problem dictates that statement be executed at least once.

£

do

printf("Answer y or n: "); ans = getchar(); while (getchar() != '\n') ; 3 while (ans != 'y' && ans != 'n');

#### Break and continue

0

Break causes an early exit from for, while, do, or switch.

while (expr)
 {
 statement
 if (expr)
 break;
 statement
 }

0

N + 1/2-time loop

FOREVER
{
 statement(s)
 if (expr)
 break;
 statement(s)
 }

Continue statement

0

Continue causes the next iteration of the for, while, or do.

## <u>Goto</u> <u>statement</u>

0 Goto is never needed.

goto label; 0 . . . label:

Ο

for (...) for (...) for (...) if (error)

goto error;

error:

. . .

/\*code to fix the error\*/

# What is a function?

subl.c sub2.c pgm.c |main() |subl() sub2() . . . . . . . . . 1 | subl(arg) 1 ------. . . | sub2(arg) ----compile compile compile only only only

linker

executable program

VMS

## ULTRIX

\$ LINK PGM, SUB1, SUB2	%	ld	pgī	<b>m.</b> o	subl.o	sub2.o	-lc
\$ CC SUB2	%	cc	-c	sul	b2.c		
\$ CC SUB1	%	cc	-c	sul	bl.c		
\$ CC PGM	%	cc	-c	pgi	m.c		

#### Basic function syntax

[return type] name ([parmlist])

[parmlist declarations];



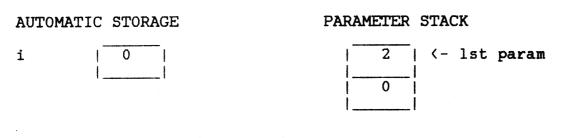
More power and complexity than a single statement.
 independent building block
 Take time to become familiar with existing libraries, to avoid re-inventing the wheel.
 default return type is "int"
 reverse (s)

char s[]; { --}

## Non-integer functions

Function must be declared in the calling function 0 #include <stdio.h> main() £ short i, convert(); long j; --------i = convert (j); ----3 short convert (num) long num; £ -------return ( ... ); 3 Ο If a function return is not declared integer is assumed. Ο The return statement expression will be converted to the type of the function. QUESTION: What is the data type of convert convert(j)

#### Argument passing



copy of variable i ==> parameter stack

0

Precise usages of the terms "argument" and "parameter":

In calling function: actual parameter, actual argument, dummy argument;

In called function: formal parameter, formal argument, parameter, real argument; Argument passing (continued)

```
/* power - raise integer x to integer n-th power
 */
short power(x, n)
int x;
                        /*base*/
short n;
                         /*exponent*/
        {
        short p;
        for (p=1; n > 0; --n)
                p \star = x;
        return(p);
        3
AUTOMATIC STORAGE
                                PARAMETER STACK
р
                                 х
```

-
1

0

Width of actual arguments in parameter stack: Always widened to int, long, or double.

n

QUESTION: What does the stack look like as we enter power and as we leave power after the call:

power(12, 3)

before

after





```
Recursive functions
```

```
#include <stdio.h>
main()
        £
        long factorial();
        printf ("3 factorial is %d\n",
                                factorial (3));
        exit (0);
        3
/* factorial - return n!
 */
long factorial(n)
long n;
               /* parameter, local storage */
        £
        if (n \langle = 1)
                return (1);
        else
               return (n * factorial(n - 1));
        3
```

Variables declared within a function 0 are local to that function and come into being with the dynamic invocation of the function. They disappear at function termination.

The parameter stack comes into being with the 0 dynamic invocation of the function. It disappears at function termination.

#### Initializing automatic scalars

0

An "initializer" may be attached to the declaration of an automatic scalar (but not an array).

Automatic arrays CAN be initialized in VAX-11C.

main() £ char c = 'x';short i = 1;short j = i + 2;printf("%d %d %c\n", i, j, c); exit (0); 3

QUESTION: What does this program print?

0

The intialization is done by instructions that are executed each time the function is entered.

```
main()
        £
        short receipt();
        printf("First = %d\n", receipt());
        printf("Second = %d\n", receipt());
        exit (0);
        7
short receipt()
        £
        short number = 1;
        return (number++);
        3
```

QUESTION: What does this program print?

# Storage class

0

Picture of C program in computer memory

	contains the machine instructions for the program
DATA	contains variables which remain in FIXED locations "static" storage
STACK	contains automatic variables arguments, and function-call bookkeeping; changes as functions are called and returned

#### Static storage class

```
0
        Internal static:
```

Declared inside a function or block, and is known only inside that block (private memory). Stays put; is not in the stack.

Remembers values between function calls.

Initialization is done only once, when the program is loaded into the machine.

main() £ short receipt(); printf("First = %d\n", receipt());
printf("Second = %d\n", receipt());

```
exit (0);
```

3

```
short receipt()
        £
        static short number = 1;
        return (number++);
        3
```

QUESTION: What is the output of this program?

## Static storage class (continued)

```
External static:
0
       Data that is common (global) to several functions
       Declared OUTSIDE the body of any function
       Shared by all functions that follow in that
         source file
       #include <stdio.h>
       static short rnum = 0; /* random number */
        /* rand - return a random short integer
        */
       short rand()
               -
               rnum = rnum * 12047 + 13911; /*period=8192*/
               return (rnum >> 1);
               3
       /* srand - set random seed
        */
       int srand(seed)
       short seed;
               £
               rnum = seed;
               3
```

QUESTION: In which memory segment does rnum reside: TEXT, DATA, or STACK?

.

Ο

-functions-

page 60

#### Initializing arrays

- o UNIX static arrays can be initialized automatic arrays cannot be initialized
- VMS both static and automatic arrays can be initialized
- o static data is initialized into the program file at link time

static short digits[10] = {0,1,2,3,4,5,6,7,8,9};
static char msg[13] = "hello, world";


- If the array bound is bigger than the number of initializers, the extra elements are initialized to zero.
- If the array bound is less than the number of initializers, a compiler error is generated.
- If no bound is given, it is taken to be the number of initializers.

QUESTION: What are the intial values?


static char st[5] = "std";

static char s[2] = "abc";


static short a[5] = {1, 2, 3};



static short b[] = {1, 3, 5, 7};



static char x[] = "abc";



## External variables

3

data that is common (global) to several functions

declared outside the body of any function

functions that wish to share access to external data use the extern keyword

```
#include <stdio.h>
short a = 0; /*external data can be initialized*/
main()
        £
        extern short a;
        short i = 17;
        long 1;
        . . .
        l = subfn(i);
        . . .
        if (a <= 25)
        . . .
        3
long subfn (arg)
short arg;
        £
        extern short a;
        . . .
        a = 32 / arg;
        . . .
        return ( ... );
```

0

#### <u>Register</u> storage class

register int x;

data will be allocated in general purpose registers, instead of memory

reduce execution time since a memory access is not needed

for variables that are used often, eg. loop index

VAX-11C will ignore - it will choose which variables to place into registers

Register storage class may be assigned to formal parameters in a function or to automatic variables.

int power(x, n)

register int x, n;
{
 register int p;

3

Cannot take address of (&) register.

0

0

For maximum portability, register should be used only with int and pointer variables. However, most compilers will do sensible things with char and short register declarations, also.

о

σ

#### Scope rules

#### Internal data (local)

- data declared inside a function is known only within that function
- Ο

0

data can be declared inside any compound statement (formed with curly braces) (BLOCK)

data declared in a block is known only within that block

main()

External data (global)

0

0

- o data declared outside the body of a function in a source file is known to all functions that follow in that source file
- static data declared outside the body of a function in a source file canNOT be made known to a function in any other source file
  - non-static data declared outside the body of a function in a source file is made known to any function in any source file with the extern keyword

Function names are external by default.

0

0

page 64

Ę.,

#### Initialization summary

External or static storage is initialized only once, into the program file at link time. They stay put in fixed locations.

Scalars - initialized to constants or constant expressions:

static short lim = BUFSIZ + 1; static char separator = '\n';

Arrays - initialized to lists of constants, padded with zeros:

> static short ar[5] = {1, 2, 3, 4, 5}; static char buf[512] = {0}; static char s[] = "dog&cat";

Auto storage (stack), and register storage (register) are initialized every time the function is entered.

Scalars - initialized to expressions:

short b = a + 1;
register int c = 326 / b;

Arrays - cannot be initialized in auto storage (UNIX)

 can be initialized in auto storage (VMS) with some irregularities

char buf [3] = {'d','o','g'}; /\*legal\*/
char msg[] = "dog"; /\*illegal - compiler error\*/
short tim[5] = {1, 2, 3}; /\*NOT padded with zeroes\*/

#### Empty brackets: three cases in C

1)

As parameter to function, they are a synonym for address

long setstr (s)

char s[]; <-- receives the address of array s</pre>

| 3

With array initializer, they mean "take the size from the count of initializers." 2)

static short x[ ] = {0123, 0456, 0777};

3)

With an external array, they mean "the bound will be specified by the actual data declaration"

extern short y[];

# Passes of C compiler

Preprocessor: expand macros, compile-time constants, 0 #include files, and conditional compilation

Parser: translate program into a logical tree-structure language

Code generator: translate this tree into assembler code

Assembler: produce relocatable object code from the symbolic assembler code

0

0

0

0

Linker: link the relocatable object code together with other object files -preprocessor-

page 67

#### Define

#### o #define ID token-string

the preprocessor replaces all occurences of ID with 'token-string' after this defining instance. 'token-string' is scanned for previously defined ID's.

o Example

#define FAIL 1 #define EOF -1

becomes (in-line code)

o Dangerous example:

#define RABBIT (RABBIT \* RABBIT)

o Define can also be done on command line in UNIX

cc -DRT11=1 pgm.c

o Style rules: put # in column l use uppercase names

put all #defines before any data declarations

0

Define and macros

Example (macro):

```
#define SQUARE(n) n * n
#include <stdio.h>
main()
        3
        char x[100];
        short i;
        . . .
        y = SQUARE(x[i]);
        • • •
        3
```

becomes (in-line code): y = x[i] \* x[i];

QUESTION: Write the in-line code for SQUARE(x+1).

Fix the definition.

page 69

Macros (continued)

o	#define MAX(x, y) $(((x) < (y)) ? (y) : (x))$
	#define MIN(x, y) $(((x) < (y)) ? (x) : (y))$
	#define ABS(x) $(((x) < 0) ? -(x) : (x))$
0	"Generic" - accept any data type
0	Efficiency - in-line code, no call and return
0	Preprocessor lines are taken one at a time; they can be continued by placing a '\' at the end of the line.
	<pre>#define MIN(x, y) (((x) &lt; (y)) ? \</pre>
0	Continuation possible for any C statement
	<pre>static char msg[] = "very long \ line";</pre>
	<pre>But if string fits on one line, prefer static char msg[] =     "very long line";</pre>
0	Don't put side-effects on arguments
	ABS(++n) == > (((++n) < 0) ? -(++n) : (++n))
o	SUGGESTION: Write function first. Make macro only when needed. (Function is less prone to programming errors.)
0	Undef - To remove the latest definition:
	#undef id
	Rarely used in practical programming.

#### Include

#include "filename" 0

> Causes this line to be replaced with the entire file 'filename'.

For personal or project header files

The UNIX compiler searches (1) the directory containing the C program, (2) directories specified in the compile command, (3) "standard places."

The VAX-11C compiler searches (1) the current default directory (2) the directory containing the C program

#include <filename>

For system-wide header files

The UNIX compiler searches (1) directories specified in the compile command, (2) "standard places."

The VAX-11C compiler searches (1) SYS\$LIBRARY - a standard directory

Ο

0

Header files are usually named:

file.h where file is any filename.

Includes may be nested (discouraged). 0

### Conditional compilation

#if constant-expression

or

#ifdef ID

or

#ifndef ID

(any C or preprocessor statements)

#else

(any C or preprocessor statements)

#endif

#if constant-expression is true if constant-expression evaluates to nonzero

#ifdef ID is true if 'ID' has been defined.

#ifndef ID is true if 'ID' has not been defined.

0

0

#### Conditional compilation examples

Environment dependencies (adapted from stdtyp.h) #ifdef USHORT #define ushort unsigned short #else #define ushort short #endif

Ο

0

Simulating hardware on mainframe #ifdef UNIX static char buffer [48][80] = 0; static char \*bufp = &buffer; #else static char \*bufp = 0x8000; #endif

0

0

Safe way to nest #include /\* "sandwich" around header \*/ #ifndef SOMENAME ... text of header #endif

"Tuning" for size #if MAXTOKEN < 128 #define TOKEN char #else #define TOKEN ushort #endif

0

Including TRYOUT main with function file ... (code for function) #ifdef TRYOUT main() £ ... (code to test function) 3 #endif

•

Line

σ

#line line-number ID

can be used to reset the line-number and/or ID which is passed to the compiler.

/\*test.c - 0 and o are mixed up in string name \*/ main() £ char s0 [25]; . . . strcpy (so, "test string"); • • • 3 % cc test.c "test.c", line 23: so undefined /\*test.c - 0 and o are mixed up in string name #line used to change compiler error msg \*/ main() { char s0 [25]; . . . #line 37 COPY

strcpy (so, "test string"); . . . 3

% cc test.c COPY, line 37: so undefined ο

0

```
What is a pointer?
```

A pointer holds the address of О another variable.

/\* i, j are short \*/ short i, j; /\* p is a pointer to short \*/ short \*p; ..... i = 0;/\* p gets address of (&) i \*/ p = &i;

/\* that which is pointed to by p\*/ j = \*p; thus: p = &i, j = \*p;is the same as: j = i;

is read "declare p as a short pointer" declaration of the variable p

j = \*p;

is read "set j to that which is pointed to by p" assigning the variable j

\*p has 2 meanings

0

"Address-of" (&) can be applied only to lvalues, not rvalues.

QUESTION: Which of the following are ILLEGAL?

p = &i;----p = &(i + 1);p = &(i = 1);

## Declaring and using pointers

0

<pre>short *pi, *pj, t;</pre>	/*pi,pj	are pointers to short*/
long *pl;		pointer to long*/
double *pd;	/*pd is	pointer to double*/

0

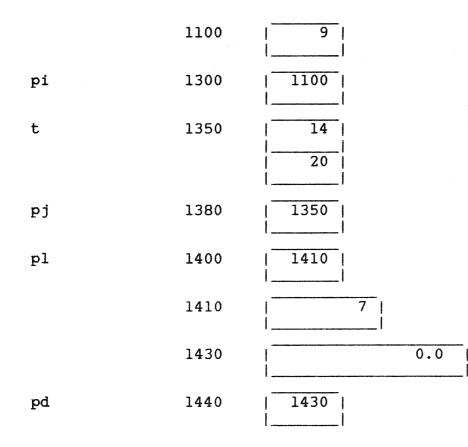
pi, pl, pd are the pointers; they are lvalues.
\*pi, \*pl, \*pd are references to the objects
pointed to; they are also lvalues.

variable	address	<u>contents</u>	
	1100	9	
pi	1300	1100	
t	1350	<u>    14</u> <u>    20</u>	
pj	1380	1350	
pl	1400	1410	
	1410	7	
	1430		0.0
pd	1440	1430	

Simple examples using pointers

long *pl;	<pre>/*pi,pj are pointers to short*/ /*pl is pointer to long*/ /*pd is pointer to double*/</pre>
1) *pd += *pi;	

- 2) pi = &t;
- 3) \*pi = \*pl;
- 4) pj = pi;
- 5) \*pj /= 3;
- 6) ++pj;
- 7) (\*pj)++;
- 8) ++pl;



Pointers as function arguments: swap


0

Call by value; C cannot directly alter function arguments in caller. To change the arguments in the caller, pass pointers to the variables to be altered.

int badswap(i, j) int swap(pi, pj) short i, j;
{ short \*pi, \*pj; £ short t; short t; t = i;t = \*pi; i = j; \*pi = \*pj; j = t; \*pj = t; 7

This simply changes the local i and j.

This is called: swap(&x, &y);



t |-----| pi | \_\_\_\_| |----| pj | \_\_\_\_\_|



ł

Pointers as function arguments: scanf

int x; short y; float z; nargs = scanf("%d%hd%f", &x, &y, &z); Reads from standard input: 368 23 87.62 nargs tells how many successful assignments. separators are whitespace: spaces, tabs, newlines Use this call: Input scanf("%8x", &status) FFFF7421 8-digit hex int number ABC scanf("%c%c%c", &cl, &c2, &c3) Three contiguous characters ABC scanf("%s%s%s", s1, s2, s3) Three separate characters (into strings) hello scanf("%s", str) One "word" (delimited by whitespace) hello scanf("%80c", str) At most 80 characters into str 499.95 scanf("%3hd.%2hd", &dols, &cents) Dollars and cents (2 shorts) 0 Using scanf, there is no simple way to read one line

of characters up to a newline.

page 79

#### Pointers and arrays

0

Ο

0

0

All operations done by array subscripting can be done - usually faster - with pointers.

short	q[100];
short	*pq;
	• • •

pq = &q[0]; /\* pq gets address of the zeroeth element of q \*/ is equivalent to

pq = q; /\*q is equivalent to &q[0]\*/

	700		1200
q	   5     10	pq	
			1300
	•••	i	
	495		

If we then write:  $i = \star pq;$ What does i have in it?

type of q =

type of q[n] = \_\_\_\_\_

C.C.	<b>dT</b> 10(	)]	ĺS	re	ad
" č	array	of	10	00	shorts"
		-	-	**	t q[100] is re "array of 100

Expression: q[n] is read "q sub n"

Pointers and arrays (con't.)

Ο Whenever pointers are used in arithmetic expressions, integer constants and variables are scaled by the storage size of the pointer.

0

double \*pd; short \*pi; . . . .

e.g.:

x = \*(pi + 2); /\* the 2 is first multiplied by \*/ /\* 2 (the size of a short) \*/

d = \*(pd - 7); /\* the 7 is first multiplied by \*/ /\* 8 (the size of a double) \*/

Example: short q[5]; 0

	1 1
&q[3] is 1200 + 3*2	q[0] 1200
	q[]]   1202
<b>q +</b> 3 is 1200 + 3*2	q[2]   1204
&q[3] is q + 3	q[3] 1206
	q <b>[4]</b> 1208
q[3] is *(q + 3)	

Generally - q[n] is  $\star(q + n)$ 0

```
Pointer and array examples: index.c
```

```
/* index - return index of first occurrence of char c
     in string s
×
¥
       SUBSCRIPTED version
*/
#include <stdio.h>
int index(s, c)
              /*string to be searched*/
char s[];
char c;
               /*search character*/
        £
       short i = 0;
       while (s[i] != '\0' && s[i] != c)
               ++i;
        return (s[i] == c ? i : -1);
        3
/* index - return index of first occurrence of char c
 * in string s
 ¥
       POINTER version
 */
#include <stdio.h>
```

/\*string to be searched\*/ char \*s; /\*search character\*/ char c; £ char  $\star$ s0 = s; while (\*s != '\0' && \*s != c) ++s; return (\*s == c ? s - s0 : -1); 3

int index(s, c)

```
Array arguments: strncpy
```

0

When arrays are passed to functions, what C really passes is a pointer to the array.

```
/* strncpy - copy n characters from string s2 to
        string sl
 */
char *strncpy(sl, s2, n)
char *sl, *s2;
unsigned int n;
        £
        char *oldp = sl;
        while (n-- > 0)
                *sl++ = *s2++;
        return (oldp);
        3
```

strncpy will accept calls:

(1)strncpy(al, a2, DIM);

or

(2) strncpy(&al[0], &a2[0], DIM);

where al and a2 are declared as arrays:

char al[DIM], a2[DIM];

0

0


QUESTION: What is the type of

sl

strncpy

### Array arguments: a question

QUESTION: Assume the following machine state just before calling strncpy(save, line, 4) :



What does the parameter stack look like when strncpy(save, line, 4) is entered?

sl		< -	lst	param
s2				
n				

What does the storage of save look like when strncpy returns?

save

1800


Array arguments: read

```
#include <stdio.h>
/* read - read characters into an array
*/
unsigned int read (s, n)
                     /* where to store the bytes read */
char s[];
unsigned int n;
                       /* max no. of bytes to read */
        £
        int i;
        char c;
        for (i = 0; i < n;)
                £
                c = getchar();
                if (c == EOF)
                       return (i);
                s[i++] = c;
                if (c == (n')
                       return (i);
                3
        return (i);
        3
```

EXAMPLE:

read (array, 10);



char s[]; IS REWRITTEN BY C TO BECOME:

(A POINTER TO CHARACTERS) char \*s;

```
Array arguments: write
```

QUESTION: What does the parameter stack look like after the following function calls set up their arguments?

write ("abc", 3)

write ("0", 1)

|\_\_\_\_| <- lst param



page 86

#### Pointer arithmetic

Adding or subtracting pointers and integers 0 will cause C to scale according to the storage size pointed to.

Pointers may be subtracted from each other (scaled). 0

Pointers to like types may be meaningfully 0 compared with each other.

Pointers may be assigned or compared against 0. Ο C guarantees that no data item will ever be at 0.

char \*p;

if (p == NULL)return;

NULL: in stdio.h

Ο

QUESTION: If &s[0] == 1000, what address will receive 777?

> short \*ptr; char s[20]; ptr = s;\*(ptr+3) = 777;

Multidimensional arrays	N	1	u	1	t	i	d	im	en	s:	iona	l ar	:r	ay	'S	
-------------------------	---	---	---	---	---	---	---	----	----	----	------	------	----	----	----	--

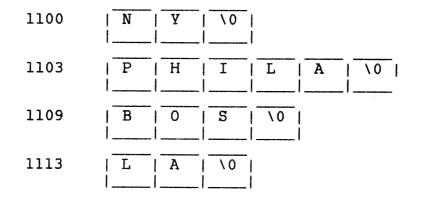
	<pre>static short scores[7][9] = {</pre>
	$\begin{array}{cccccccccccccccccccccccccccccccccccc$
	1, 0, 1, 0, 1, 0, 0, 0, 0, 2, 3, 1, 0, 0, 0, 0, 0, 0, 3;
0	Arrays are stored in rows, that is, right subscripts vary the fastest.
	scores [2][3] =
0	size (scores) = $7 \times 9 \times 2$
	<pre>sizeof (scores[0]) = 9 x 2</pre>
	<pre>sizeof (scores[0][0]) = 2</pre>
	<pre>type of scores[2] = short[9]</pre>
QUESTION	NS: If &scores[0][0] == 1200, what is
	&scores[1][0]
	scores[1]
o	Passing a multidimensional array to a function:
	<pre>x = sumup(scores, 7);</pre>
	where sumup is declared
	<pre>short sumup(arr, nrows) short arr[][9]; short nrows;</pre>

•

## Pointer arrays

- short \*aptr[10]; ο declares aptr to be an array of ten pointers to short.
- static char \*cities[] = 0 {"NY", "PHILA", "BOS", "LA", NULL};

0	cities	1000	1100
			1103
			1109
			1113
			0



## QUESTION: Write down the TYPE and VALUE of

cities[2][2]	
&cities[2][2]	
<pre>*cities[2]</pre>	

0

Command line arguments to C

When main() is called it is passed two arguments:

main (ac, av)

unsigned int ac; char \*av[];

- ac is the count of the number of arguments 0 passed to the main.
- av is a pointer to a list of name pointers. 0

#### One types:

ULTRIX interface	VMS	interface
cmd al a2		<pre>= "\$sys\$login:cmd.exe" al a2</pre>

3

1440

and the program sees the following variables:

ac	1400	
av	1404	

av[0]	1440	
av[1]	1444	
av[2]	1448	-
av[3]	1452	

.

1662	
1666	
1669	
0	

1662	С	m	d	10
1666	a	1	10	I
1669	a	2	10	
			I	1

Using arguments in echo.c

o Example

\$ echo ab xyz 12345

2200

2204

3750

3755

3758

3762

|----|

0 1

ac av

avE03 2630 avE13 2634 avE23 2638 avE33 2642 avE43 2644

ļ	4	ļ
	2630	 
1.		.

3750	е	С	h	0   \0	
3755	a	b	10		
3758	x	У	z	101	
3762	1	2	3	4   5	\0
		19-2 - Ballator d'Altapi 20-lazor pagagon a		******	

#### -pointers-

Variable number of function arguments: cpystr

Taking the address of the argument list allows a pointer to walk this list:

Walking the pointer ps along the arguments allow user to call the function with variable number of arguments:

---olddest 1300 20001 2000 ----| 1304 | 3000| ---------1308 | 30501 3000 | a | b | \0| ----| 1312 | 3130| |----| -----0 1 1316 3050 c | \0| |----| ----| |----| 3130 | d | e | \0| ----|----| ps dest src

cpystr(target, "ab", "c", "de", NULL);

page 92

0

Functions themselves cannot be directly manipulated but pointers to the functions can be.

Pointers to functions

0

0

void f(g) void (\*g)(); /\* pointer to function \*/ £ . . . k = (+q)(i);/\* call g(i) \*/ . . .

For example:

3

```
short fnl (arg) /*the first function*/
short arg;
       £
       if (arg < 5) return (10);
       else return (11);
       3
```

short fn2 (arg) /\*the second function\*/ short arg; { if (arg < 5) return (20); else return (21); 3

int func (g, i) /\*the calling function\*/ short (\*g)(); short i; £ printf ("%d\n", (\*g)(i)); }

main() £

func (fnl, 7); /\* will print ll \*/ func (fn2, 3); /\* will print 20 \*/

#### page 93

### Structure basics

0

0

A structure is a group of variables, of varying type, which is placed together for ease of manipulation.

Formal definition of structure variable (define the pattern)

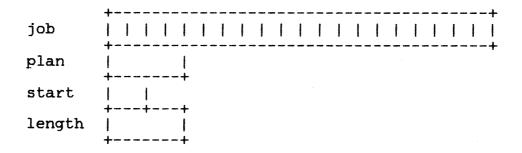
struct task { char job [20]; char \*plan; short start; float length; 3;

0

0

#### Declare structure variables from the pattern (actually allocate storage)

struct task t;



struct task ti, tj, tk; declares three variables: ti, tj, tk.

on VAX: sizeof (ti) = \_\_\_\_\_ (bytes). 0

### Members of structures

0

The member of a structure is used in expressions:

#### structurename.member

e.g.:

t.plan or tk.length

Ο

0

element	type	offset in structure
t.job	char [20]	0
t.plan	char *	20
t.start	short	24
t.length	float	26

EXAMPLE:

in task.h header file:

struct task £ char job [20]; char \*plan; short start; float length; 3;

in prog.c program file:

#include "task.h" #include <stdio.h>

main()

£ static struct task tl = {"Hawaii vacation", "car-plane", 1210, 8.45};

printf ("%s %s %d %8.2f", tl.job, tl.plan, tl.start, tl.length); 3

```
Members and nesting
```

0

structure.member is an lvalue

Examples:

if (tj.start < ti.start)</pre> tk.length = 12.3;tl.plan = ptr;

0

One structure may be nested inside another.

struct time £ char hh; char mm; char ss; 3;

struct task

```
{
char job [20];
char *plan;
struct time start;
float length;
3;
```

struct task t;

ο

We can now reference the components of each time:

t.start.hh t.start.mm t.start.ss

0

Defined types for structures

Common usage -

#define the structure as a new variable

EXAMPLE: Ο

in task.h header file:

#define TASK struct task TASK £

char job [20]; char \*plan; short start; float length; 3;

in prog.c program file:

#include "task.h" #include <stdio.h>

main()

£ static TASK tl = {"Hawaii vacation", "car-plane", 1210, 8.45};

printf ("%s %s %d %8.2f", tl.job, tl.plan, tl.start, tl.length); 3

page 97

Ρ	0	in	t	e	r	ទ	to	S	t	r	u	С	t	u	r	e	S	
---	---	----	---	---	---	---	----	---	---	---	---	---	---	---	---	---	---	--

Ο

0

Ο

Only a few operators are allowed upon structures:

t.plan member

&t address-of

sizeof (t) size of

Structures cannot be operated upon as a unit

The declaration:

struct task \*ptask;

declares ptask to point to a structure of type task.

ptask = &t;

To access members of the structure pointed to by ptask:

ptask->job or ptask->plan or ptask->start.mm

0	ptask->length	is	the	same	as	(*ptask).length
0	t.plan	is	the	same	as	(&t)->plan

Pointers to structures (continued)

0

0

Pointers to structures are often used to pass structures to functions.

#### EXAMPLE:

/\*function to add a task structure to a task table
 \*/

#include "task.h"

int install (ptask)

struct task \*ptask;

{
 ...
 ... ptask->job ...
 ... ptask->plan ...
 ... ptask->start.mm ...
 return (...);
}

called from the main() by:

num = install (&ti);

## Formats for structure definitions

0

struct task £ char \*desc; long plan; 3 tskl, tsk2;

#### STRUCTURE FORM and ACTUAL STRUCTURES

STRUCTURE FORM only

0 struct task £ char \*desc; long plan; 3;

0 struct ACTUAL STRUCTURES only £ char \*desc; long plan; } tskl, tsk2;

0 struct task tskl,tsk2; ACTUAL STRUCTURES from a previously defined STRUCTURE FORM

-structures-

Unions

- o structure-like variables, i.e. objects of varying types and widths in one variable
  - variable values overlay one another (not follow one another as in a structure)

0

0

One use: two or more ways of looking at the same storage.

union

{ long l; char c[4]; } parts;

l and c are two objects which can be held in the variable parts.

If parts.l = 0x87654321

then	parts.c[0]	35	0x21
	parts.c[1]	-	0x43
	parts.c[2]	-	0 <b>x</b> 65
	parts.c[3]	=	0x87

Another use: saving space in data storage by using the same space for mutually-exclusive values.

union payeeno
{
 char ssno[12];
 char taxidno[15];
 };

0

Ο

0

A union will be large enough to hold the largest member. Alignment will satisfy all uses.

It is the programmers task to keep track of how the union was most recently used. 0

# Typedef

Typedef is a method of creating synonyms for types. This is part of the C language not part of the preprocessor.

Instead of: ο #define bool int

> We could say: typedef int bool;

typedef char \*STRING; Ο STRING s, t;

Arrays of structures

Consider the problem of looking up a keyword in a predefined table and mapping it into an integer "token" for efficiency.

> the book is on this desk 1 2 345 6

0

In header file (token.h)

struct keytab { char \*word; int token; 3;

word	0	>
token		
	I	I

0

In program:

static struct keytab dtab[] = 3 "define", 1,
"include", 2,
"undef", 3,
"line", 4,
"ifdef", 5,
"ifndef", 6,
"endif", 7,
"alsoif" 8 "elseif", 8,

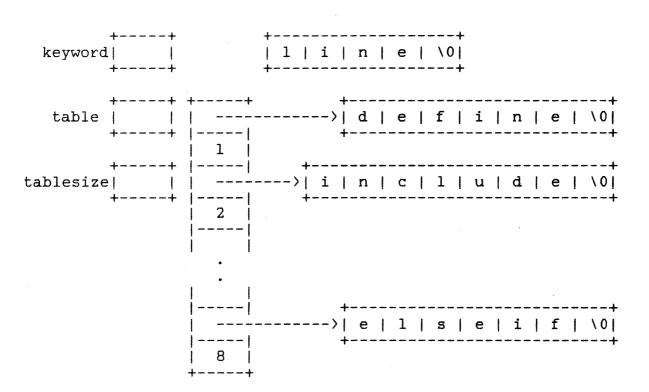
3;

Arrays of structures (continued) /\*function to lookup a keyword in a table of keytab structures and return the token \*/ #include "token.h" int lookup (keyword, table, tablesize) /\*keyword to lookup\*/ char \*keyword; struct keytab \*table; /\*ptr to table of structures\*/
short tablesize; /\*number of entries in table\*/ £ for ( ; tablesize > 0 ; --tablesize, ++table) if (cmpstr(keyword, table->word)) return (table->token); return (0); /\*failure\*/ 3

Called from main() as:

ο

typ = lookup("line", dtab, 8);



page 104

Bit fields

- Represent data as bit field instead of bytes 0
- Useful if storage is limited 0 Useful for defining status words, hardware interfaces, ...
- #define bits unsigned int 0 struct flags £ bits alloc:1; bits type:3; ref:2; bits

3;

bits

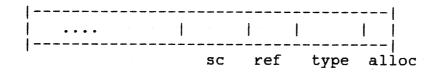
struct flags f;

Each individual field is n bits long and may be referenced:

sc:3;

f.alloc or f.sc

etc.



### Bit fields (continued)

. . .

0

To set on: f.alloc = 1;

to turn off: f.type = 0; to test: if (f.sc == 1)

0 Can't take address of (&) field.

Unnamed fields are used for padding. 0

- Field of width 0 causes alignment Ο on the next unsigned.
- Fields cannot overlap unsigned boundary; Ο the field is aligned at the next unsigned.
- Do not depend on allocation order within word; Ο it varies between machines. (some CPUs order bits left to right, not right to left as in VAX, PDP)
- 0 Do not combine bit-field operations and mask-and-shift operations.

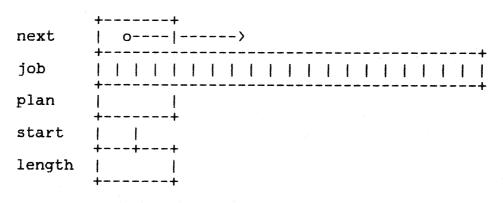
### Linked lists

0

A slight re-definition of our task structure will allow the creation of linked lists (chains) of tasks:

> struct task £ struct task \*next; char jobE20]; char \*plan; short start; float length; 3;

struct task t;



page 107

Linked list (continued)

struct task \*tlist; /\* point to current head \*/ /\* point to new task \*/ struct task \*p;

0

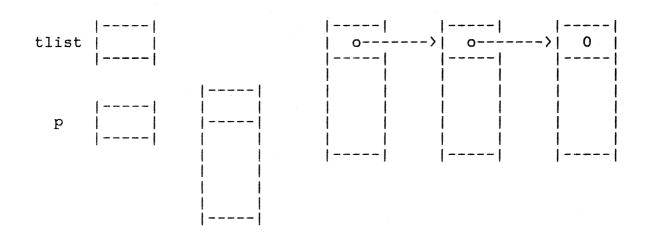
To add an element to a task linked list:

p = malloc(sizeof (struct task)); p->next = tlist, tlist = p;

0

To delete an element from a task linked list:

p = tlist, tlist = p->next; free(p);



Standard input, standard output, and standard error

stdin Standard input

stdout Standard output

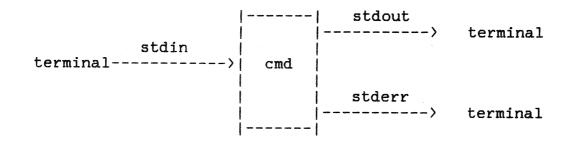
stderr Standard error file

0

These three files are already opened for the main program.

0

The default for all three files is the interactive terminal.



0 The stdin and stdout can be changed for individual commands

VMS

cmd <filel >file2

ASSIGN file1 SYS\$INPUT ASSIGN file2 SYS\$OUTPUT RUN CMD

> stdout ----> file 2 stdin 1 file 1 ----->| cmd stderr ----> terminal \_\_\_\_\_

UNIX

Character Input/Output: getchar, putchar

Basic I/O facility:

read a character at a time from the "standard" input write a character at a time to the "standard" output

ο

0

Get a character from the standard input:

char getchar()

getchar gets a character from stdin. (c >= 0) getchar returns EOF (-1) on end of file.

Ο

Put a character to the standard output

char putchar(c)

putchar puts character c to stdout, returns c.

(c must be >=0). putchar returns EOF on error.

o File copy:

0

getchar and putchar are typically implemented as macros, not functions.

0

0

Line Input/Output: gets, puts

gets - gets a text line from stdin.

puts - puts a text line to stdout.

char \*gets(s)

copies characters from stdin to the character string at s, until: (a) newline (b) EOF

A ' $\0'$  terminator is added. The newline is deleted. gets returns its argument.

int puts(s)

copies from character string at s to stdout, appending a newline.

no value is returned.

0 To copy input to output:

puts(gets(s));

0

0

#### Formatted output: printf

printf(fmt, argl, arg2, ...)

fmt is a string specifying format argl, ... are the variables to be output in that format

returns the number of characters written out characters are output to the standard output

EXAMPLES:

short i = 37;static char s[] = "abc" int j = 3;

printf ("5s", s); ==> \_\_abc

printf  $("-5s", s); == \rangle$ abc

printf ("-5.2s", s); ==> ab\_\_\_\_

printf ("%5d", i); ==> \_\_37

printf ("%-5d", i); ==> 37\_\_\_\_

printf ("%\*d", j, i); ==> 37

If output is too wide for "output width", width is ignored.

0

Formatted input: scanf

0

0

scanf(fmt, &argl, &arg2 ... &argn)

fmt is a string specifying format argl, ... are the variables to be input in that format

scanf returns the number of arguments successfully assigned. Characters are read from the standard input The scan is terminated if the format character does not match the input. Codes for scanf are the same as for printf, except that "hd", "ho", and "hx" read shorts.

Input items are separated by whitespace, which is ignored. The 'c' format is an exception; the requested number of characters are always read including whitespace characters. (only EOF stops the scan)

EXAMPLES: Ο

> int i; short j; char s1[20], s2[20];

scanf ("%d%hd", &i, &j); <= 26 132</pre>

will produce i=26, j=132

scanf ("%d%d", &i, &j); <= 26 132</pre>

will cause j value to overwrite adjacent i

scanf ("%2d%hd", &i, &j); <== 356 241</pre>

will produce i==35, j==6 241 is still in terminal buffer

the next 20 characters go into sl

scanf ("%[abc]%[xyz]", sl, s2); <== bacyxw</pre>

will produce sl=="bac", s2=="yx"

I/O to and from strings: sprintf, sscanf

0

Ο

write args into a string according to fmt

```
char str [14];
static har month [10] = "November";
short day = 23;
sprintf (str, "%10s %4d", month, day);
```

will produce str == "November 23"

read into args from string according to fmt

static char str [] = "Hammer 568"; char part [6]; long number;

sscanf (str, "%s%d", part, &number);

will produce part == "Hammer", number==568

-Clibrary-

# File I/O

A FILE is a structure specifying...

file descriptor: 0 STDIN, 1 STDOUT, 2 STDERR, ...
characters left in buffer
mode
next character in buffer
buffer

from stdio.h: #define FILE struct \_iobuf

FILE pointers:stdin, stdout, stderrfile descriptors:0,0,1,

ο

0

fopen - opens a file by name, in specified mode
 FILE \*fopen (fname, mode)

EXAMPLE:

append: open for writing at end

o fclose (fp)

Closes a file controlled by fp.

File I/O (continued)

o Character I/0
getc(fp) /\* macro \*/
putc(c, fp) /\* macro \*/
fgetc(fp) /\* function \*/
fputc(c, fp) /\* function \*/

Line I/O

0

0

fgets(s, n, fp) read at most n-l chars into s, including newline

o Formatted I/O

fscanf(fp, fmt, &argl, ..., &argn)
fprintf(fp, fmt, argl, ..., argn)

Block I/O

fread (buf, size, num, fp)
 read num items of size each into buf

fwrite (buf, size, num, fp)
 write num items of size each from buf

```
/*
         Program to use C standard I/O to write a file
 *
         containing one 1, two 2s, etc. up to 10
 */
#include <stdio.h>
main()
        3
        FILE *fptr;
        char string [10];
        register i, j;
        /*Create the file
         */
        if ((fptr = fopen ("FILE.DAT", "w")) == NULL)
                perror ("OPEN error"), exit (0);
        /*Place the correct numbers in the array string and
         * write the array to the file
         */
        for (i=1 ; i<=10 ; i++)
                3
                for (j=0; j \leq i; j++)
                        string [j] = i;
                if (fwrite (string, i, 1, fptr) == 0)
                        perror ("WRITE error"), exit (0);
                3
        /*Close the file
        */
        if (fclose (fptr) == EOF)
                perror ("CLOSE error"), exit (0);
        3
```

0

Error output: perror, fprintf

o perror ("file open error");

write string to stderr -and-

write system message to stderr that corresponds to the error code in the external int errno

fprintf (stderr, "can't open file %s\n", fname);

write formatted output to stderr

page 118

System level I/O

an alternative to standard I/O (fopen, fwrite, ...) 0

0 direct calls to the ULTRIX operating system (emulated in VMS)

0 creat will create a new file:

fd = creat (name, mode)

returns a file descriptor (positive integer)

mode specifies UNIX access permissions:

	owner	group	others
read	0400	040	04
write	0200	020	02
execute	0100	010	01

open will open an already existing file:

fd = open (name, mode);

returns a file descriptor (positive integer)

mode == 0 for read, == 1 for write, == 2 for read/write.

close will close a file:

close(fd);

Ο

0

0

0

System I/O (continued)

read and write:

read(fd, buf, size);

read size bytes into buf from fd

returns the number of bytes read 0 if end-of-file -1 if error

write (fd, buf, size); write size bytes from buf to fd returns the number of bytes written -1 if error

EXAMPLE: To copy INPUT to OUTPUT #include <stdio.h> main() £ char b[BUFSIZ]; short i; int fdin, fdout; if ((fdin = open ("INPUT", 0)) == -1) perror ("open error"), exit (1); if ((fdout = creat ("OUTPUT", 0)) == -1) perror ("creat error"), exit (1); while ((i = read (fdin, b, BUFSIZ)) != 0) 3 if (i < 0) perror("read error"), exit (1); else if (i != write(fdout, b, i)) perror("write error"), exit (1); 3 1 exit (0); }

From stdio.h: BUFSIZ (512 on most systems)

-Clibrary-

lseek

0

0

lseek will position within an open file for read/write

lseek (fd, offset, origin);

offset is number of bytes from the origin

returns the resulting offset location from the beginning

 lseek does not physically move the disk arm; it only specifies the byte position for the next I/O operation.

EXAMPLE:

/\*function to read randomly a block from a file \*/ #include <stdio.h> int getblock(fd, buf, blkno) int fd; /\*file desc of open file\*/ char \*buf; /\*address to read into\*/ short blkno; /\*block number to read\*/ £ lseek (fd, blkno \* BUFSIZ, 0); /\*return T or F value: F == 0 if end of file T > 0 for number of bytes read \*/ return (read(fd, buf, BUFSIZ) == BUFSIZ); 3

Heap allocation: malloc, free

Ο

malloc - allocates space on the heap.

char \*malloc(nbytes) unsigned nbytes;

An element of size nbytes is allocated, and its address is returned.

malloc() returns NULL pointer on failure.

0

free - frees a previously allocated cell.

free(pcell) char \*pcell;

Free the space pointed to by pcell.

Be careful to free only those cells previously malloc'ed!

<u>C</u> programming style

Data and variables

o Consistent and meaningful names

o Standard defined-types: ushort, tiny, ...

#define ushort unsigned short
#define tiny char
...

o Manifest constants: EOF, NULL, ...

# <u>C</u> programming style Operators

O	No blank for primary and unary *p p[] s.m	ops:	
0	No blank for parens:	(x + y)	
0	No blank for functions	f(x)	
0	One blank for binary ops:	х + у	
0	One blank for key words:	if ()	
0	Do not assume left-to-right evaluation:		
	a() + b() + c()		
0	Do not assume timing of side-ef: expression:	fects within an	
	a[i++] = b[j++];	ОК	
	a[i++] = b[i];	BAD	
0	The only guarantees for sequence and side-effects are the sequence guarantees of C:		
	full-expr &&	, ?:	

(

0

<u>C</u> programming style

Control structures

0 Braces above and below body £

remark("bad value", code); ++nerrs; 3

One-tab uniform indents 0 80-char line limit: no "wrapped lines" 0 "else-if" only when necessary; prefer "switch" 0 Avoid "goto" and "continue" 0

#### <u>C</u> programming style

Functions

Layout:

Ο

#include <stdio.h> #include <stdtyp.h> #include "proj.h" #define TOK short TYPEX varx = NNN; /\* commented \*/ /\* comment describing func \*/ TYPE func(al, a2, a3) /\* describe \*/ /\* describe \*/ TYPE1 al; TYPE2 a2; TYPE3 a3; /\* describe \*/ £ extern TYPEX varx; <local declarations> <statements> 3 Build and use standard headers Source files no bigger than 500 lines; functions no bigger than 50 lines #includes, then #defines, then rest of file

 No initializations in header files; they should contain nothing but #define, typedef, structure declarations, and externs.

o Prefer static to external

0

0

Ο

0

"Defensive programming": each source file responsible to avoid out-of bounds references. Professional code is not allowed to "bomb-out".

# Common C bugs

1.

General Uninitalized variables Off-by-one errors. Treating an array as though it were l-origin (instead of 0-origin). Unclosed comments. Forgetting semi-colons. Misplaced braces.

2.

Types, Operators, and Expressions Using "char" instead of "int" for the returned value from getch. "Backslash" typed as "Slash"; e.g., '/n' instead of '0. Declaring function arguments after the function brace, creating spurious local variables. Arithmetic overflow. Using relational operators on strings; e.g. s == "end" instead of strcmp(s, "end"). Using "=" instead of "==". Multiple side-effects to the same memory in the same expression; e.g. sec = ++sec % 60; False assumptions about the time at which post-increment is done. Off-by-one errors in loops with increment. Precedence of bitwise logical operators. (Always parenthesize them.) Right-shifting negative numbers (Not equivalent to division). Assuming the order of evaluation of expressions. Forgetting null-terminator on strings.

Common C bugs (continued)

Control flow 3.

> Misplaced "else" Missing "break" in "switch". Loop with first or last case abnormal in some way. Loop mistakenly never entered.

#### 4. Functions and program structure

Wrong type of arguments (relying on memory instead of manual). Wrong order of arguments. Omitting static on subfunction's abiding storage. Assuming that static storage is re-initialized at each re-entry. Macro written without full parenthesization of arguments and result.

5. Pointers and arrays

> Passing pointer instead of value -- or value instead of pointer. Confusing "char" with "char \*". Using pointers for strings without allocating storage for the string. Dangling pointer references -- references to storage no longer used. Confusing single quotes ('\n') with double quotes ("\n").

### MONDAY PROGRAMMING ASSIGNMENTS

In the following exercises, avoid explanding the scope of the exercises so as to involve sophisticated terminal input. For example in exercise 1, avoid generalizing so as to form the sum of numbers up to that input from the terminal.

1. Write a program to form the sum of the numbers from 1 to 25 inclusive. Print to the terminal the sum and the integer average of the numbers.

2. Write a program that reads 5 characters from the terminal and prints them back to the terminal in reverse order.

3. Write a program that will read characters from the terminal until newline and print back to the terminal a line of asterisks proportional in length to the binary value of each character typed. Apply a scaling factor, so that the largest ASCII character will still fit onto an 80 character line. This program functions as a simple plotter, treating the input line as an analog input signal.

4. Write a program that reads 2 numbers from the terminal and prints back to the terminal the larger. What happens if a letter is typed as input to your program?

5. Write a program which tells the size of a machine word in bits, i.e. tells how many bits exist in an int on the computer on which you are running.

6. Write a program which reads an line of input from the terminal and prints each word on a separate line. A word, for our purposes, is a sequence of non-whitespace characters. Along with each word, print its hash-sum (the sum of the characters in the word), once as a 4-digit hex number and once as a 5-digit octal number. Print the hex number with leading zeroes and the octal number with leading blanks. An empty line of input should produce no output.

#### TUESDAY PROGRAMMING ASSIGNMENTS

In the following exercises, avoid expanding the scope of the exercises so as to involve sophisticated terminal input.

 ${\it Vl.}$  Write a function that compares 2 shorts (passed as arguments) and returns the larger. Test the function with a program.

 $\sqrt{2}$ . Write a macro DO which will duplicate the syntax of a FORTRAN DO loop, e.g.

DO i=3,11,2 written as DO(i,3,11,2)meaning a loop from an initial value of i = 3 to a final value = 11 in increments of 2. The variable name, the limits of the loop and the increment are arguments. Test the macro with a program that prints to the terminal the values of the loop during each pass.

3. a. Write a function cmpstr (sl, s2) which returns a true value if strings s1 and s2 are equal, a false value otherwise. Compile cmpstr into an object file.

b. Write a program to test cmpstr. Compile it and link it with cmpstr.

4. Write a macro TOUPPER which will translate a lower case character into upper case using the conditional operator e.g. a ? x : y Test the macro with a program which reads characters from the terminal and prints back to the terminal the result of the TOUPPER macro on them.

5. The function nfrom (low, high) produces a random number between low and high inclusive. See page 5-24 of the text. Modify nfrom to generate a long value rather than a short one. Write a program that calls nfrom 10,000 times to generate random numbers from 1 to 6. Print to the terminal a summary showing how many 1s, 2s, etc. were generated.

6. Modify the program calling nfrom in the prior exercise to simulate 10,000 rolls of two six-sided dice. Print a summary showing each possible sum and how many times it occurred.

#### WEDNESDAY PROGRAMMING ASSIGNMENTS

1. Write a program that will populate a 50 element char array with the integers 1-50 using pointers, not subscripts. Print the array to the terminal on five lines

2. Write a program that reads your first name and age from the terminal using a single scanf and forms a character string using sprintf with your age at your next 3 birthdays. Print the character string back to the terminal.

3. Write the function rindex described in Exercise 7-1 on page 7-10 of the text "Learning to Program in C". Test with an appropriate program.

4. Modify the function cmpstr written in a previous exercise to use pointers rather than subscripts. Test with a program.

5. Multidimensional arrays will be needed for this exercise. See the appropriate pages of the text and this workbook for assistance. The program tokens.c converts its input into a table of tokens. See the supplied listing. A token is defined as a unique number assigned to a word. The first word from the input is assigned to token number 1, the next is assigned to token number 2, etc. When a word is found in the input that is identical to one encountered previously, it is given the same token number previously assigned. After reading all the input, the program prints out the table of token numbers and words. If a word is longer than 8 characters, only the first 8 are stored.

Write the functions required by tokens. Your solution consists of only one source file, with 2 functions:

> short install (s) char s[]; /\*Look for the word s in the table. If found, return its token number. If not found, insert s in the table and return a new token number. If no space left, exit (FAIL);\*/

int dumptok() /\*Print out the token table\*/

Sample execution of tokens.c:

\$ run tokens ABC 123 ABC 1234567890 1213

Token table: 1 ABC 2 123 3 12345678

## THURSDAY PROGRAMMING ASSIGNMENTS

1. Write a program to prompt for and read from the terminal the values for part name (maximum chars 10), part number (6 digits) and amount in stock. Obtain and write 4 such records into a disk file using a structure.

2. Write a program that uses an array of pointers to read from the terminal your first name, middle name and last name. Print on successive lines using the pointer array your last name, middle name and first name.

3. Write a program that will read the records from the part name file created above and print to the terminal a report showing the part name, part number and amount in stock of each and the total amount in stock of all parts.

4. Make the program revisions described in Exercise 8-1 on page 8-5 of the text "Learning to Program in C".

5. Write the program runtt described in Exercise 8-2 on page 8-7 of the text "Learning to Program in C". Ignore the last sentence of the exercise and print out the structure as in gettt.c.

### FRIDAY PROGRAMMING ASSIGNMENTS

1. Write a program that reads its 2 arguments from the command line. If the strings are equal, print EQUAL and the string. If the strings are not equal, print NOT EQUAL. If less than or more than 2 arguments are supplied, print an appropriate error message.

2. Revise the program previously written to create a part number file to create and write to the file using system level I/O.

3. Write a program that will read the records using system level I/O from the part name file created above and print to the terminal a report showing the part name, part number and amount in stock of each and the total amount in stock of all parts.